## Seed Week 2019



03



Daniel Bublitz
Sugarbeet Extension Specialist



MICHIGAN STATE UNIVERSITY

## Sugarbeet Advancement Update

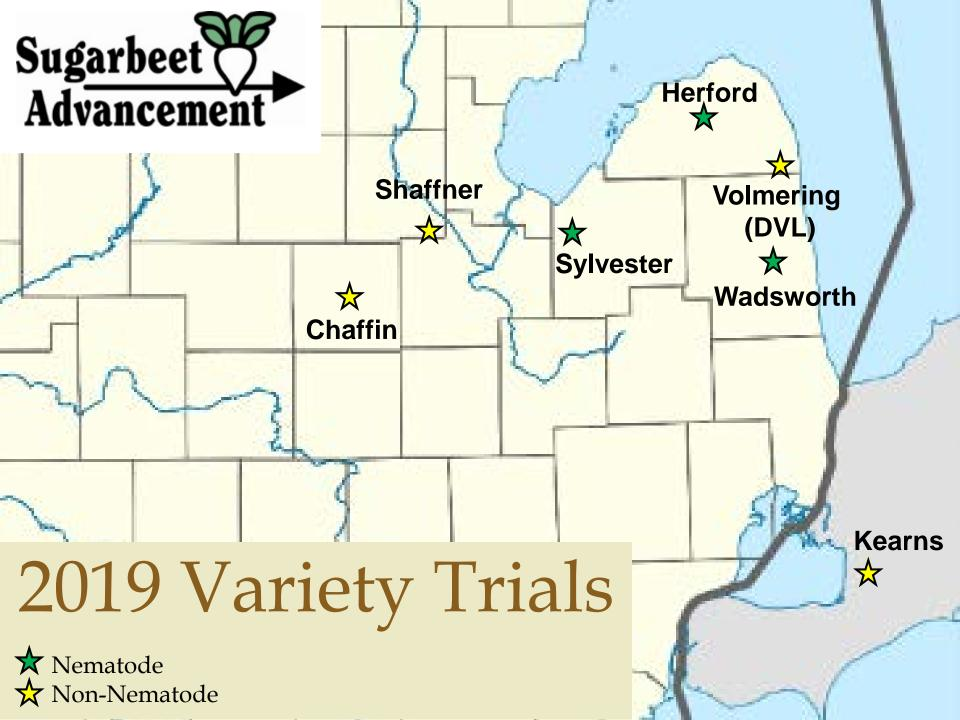




### Thank You Tom!







## Looking Back on 2019...



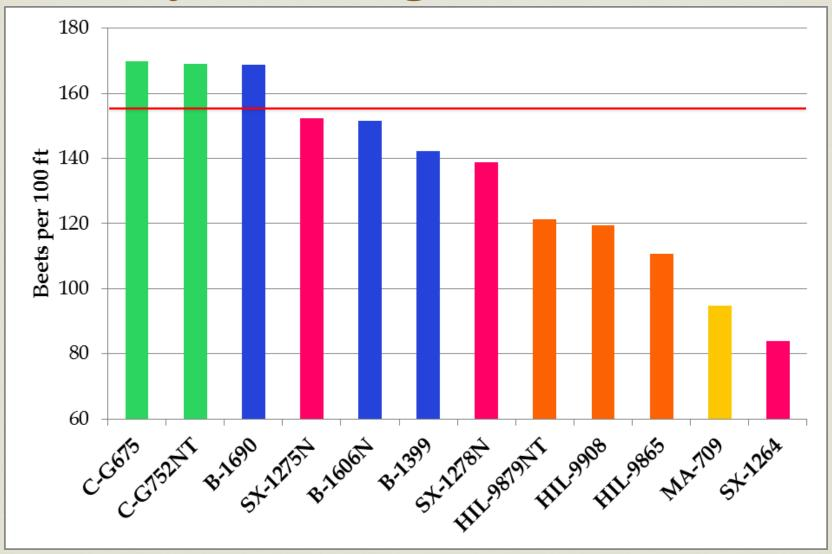
## Impact of Weather

#### CB

- **Wet spring** 
  - ☑ Delayed planting for several locations
  - **Good emergence overall**
- - ☑ Negative influence on yield
  - Impacted disease pressure
- Wet, cold fall made harvest "memorable"
  - 2 Particularly in the West and Central Districts
  - Shaffner trial was not taken to yield

## Early Emergence

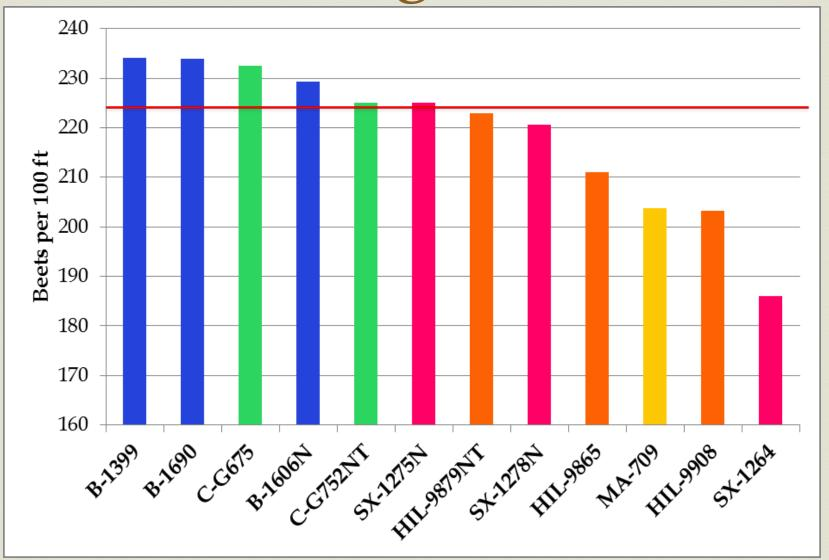




Average of 6 trials from 11 to 20 days after planting. Does not include Kearns.

## Final Emergence





Average of 6 variety trials, from 36 to 51 days after planting. Does not include Kearns.

# Influence of Weather on Disease Pressure

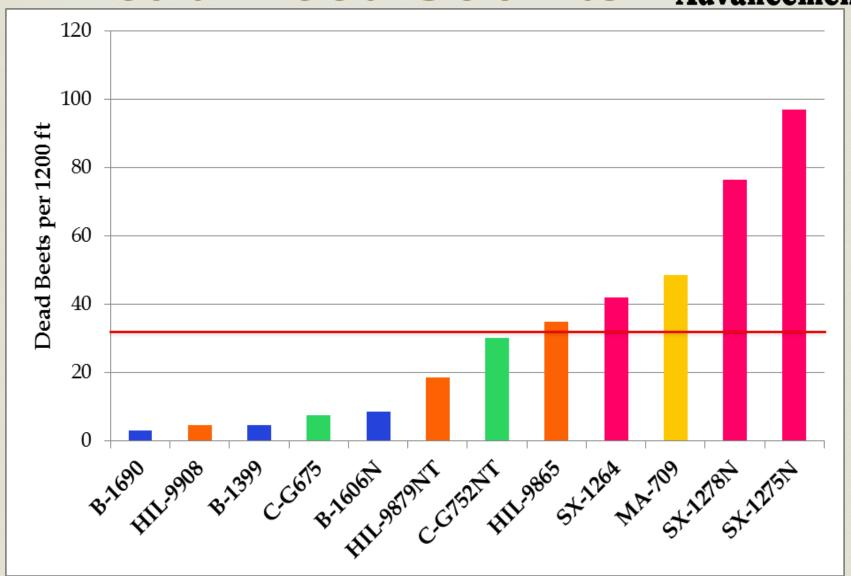
- Root Diseases
  - **Generally** low
    - Chaffin and Shaffner Trials higher
  - Increased levels of adult Aphanomyces
    - Cow if any yield impact
- Registration of the Foliar Diseases
  - CS Less leaf spot than in previous years

    - Selection of more resistant varieties
    - **Weather** 
      - Overall lower pressure than last year

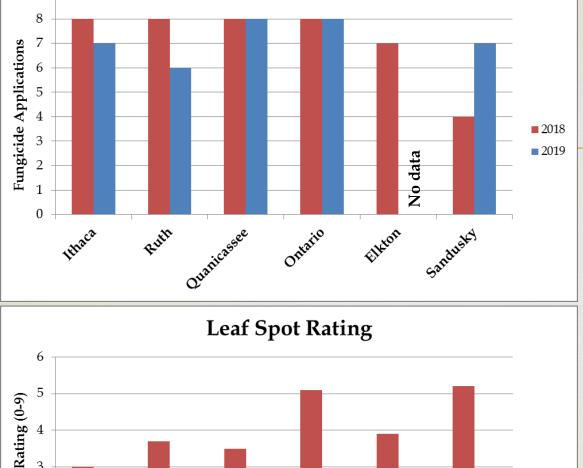


### Dead Beet Counts





Average of 7 variety trials.



NR

NR

NR

**Fungicide Applications** 

# Leaf Spot: 2018 vs 2019

Same or fewer applications at most locations

in 2019

2018: avg of 4.1

Only 1 location rated

**3** 2019: 1.4

20182019

NR

NR



## Leaf Spot Summary

#### 03

- Found early (June 18<sup>th</sup>), but never progressed
  - Only 1 trial with enough to rate, 6 could not be rated
  - Try summer, cooler fall temps
- Decisions for next year cannot be made based off of this year's lower disease pressure
- Good management and selection of resistant varieties will be essential to managing both Cercospora and Alternaria leaf spot next year

## Sugarbeet Cyst Nematode

CB

- - More than in previous years
- Nematodes have a major influence on variety performance
  - G First trait to look for when selecting varieties
- No combined averages for yield, sugar, and revenue
  - Two averages reported
    - Non-nematode trials



#### Non-Nematode Trials

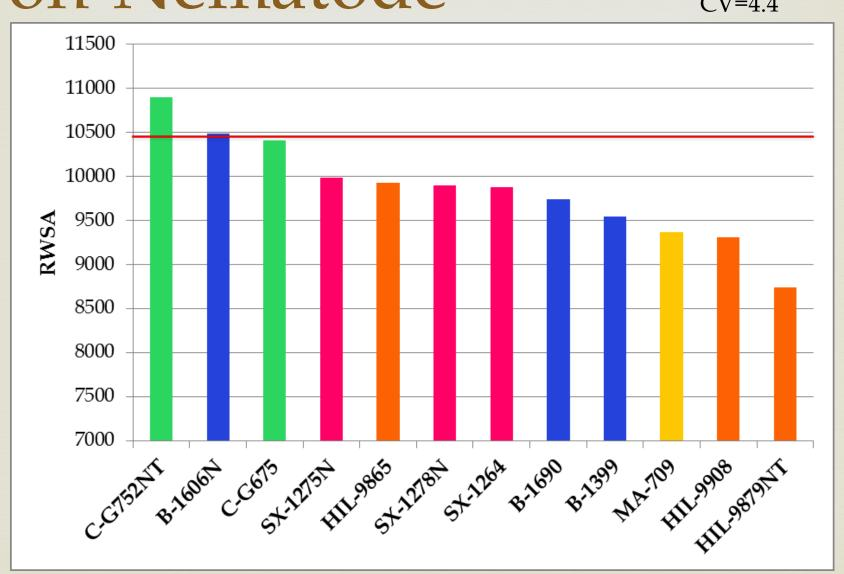


- DVL Ruth
- Shaffner Freeland (Not included in yield averages)

## Average RWSA Non-Nematode



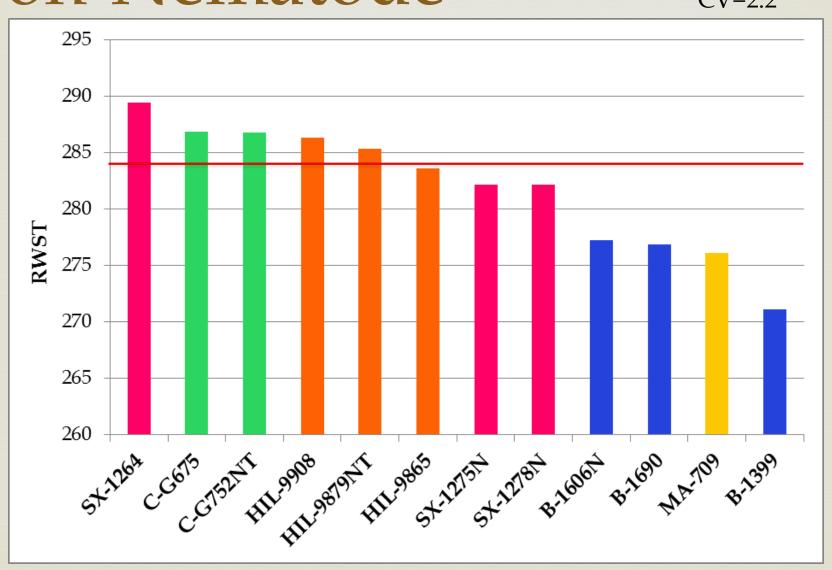
CV=4.4



## Average RWST Non-Nematode



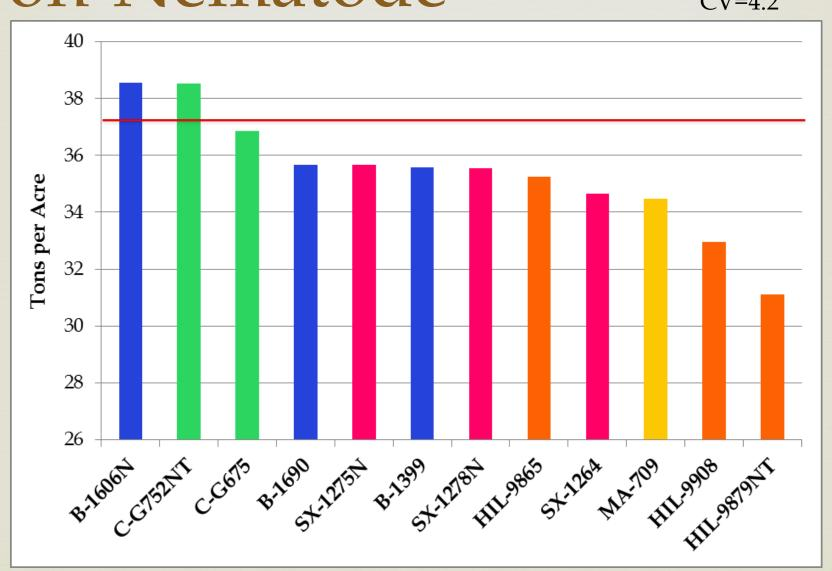
CV = 2.2



## Average Tons/Acre Sugarbeet Non-Nematode



CV = 4.2



#### Chaffin Trial - Ithaca

#### 03

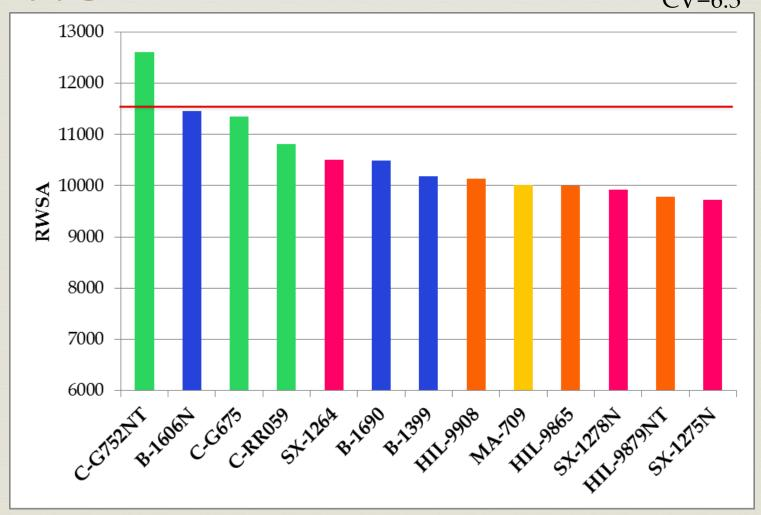
- Harvested November 8<sup>th</sup>
- - Irrigated, muck soil, manure applied in the fall
    - Highest trial for tonnage (avg 43.6 tons/acre)
    - Cow sugar (avg 241 RWST)
  - **Weed pressure**
  - Minor water damage
  - High dead beet count (avg 49/1200 ft)

    - CR Likely impacted rank

# Chaffin Trial RWSA



CV = 6.3



Dead beet counts

SX-1278N: 126 SX-1275N: 274

#### DVL Trial - Ruth

03

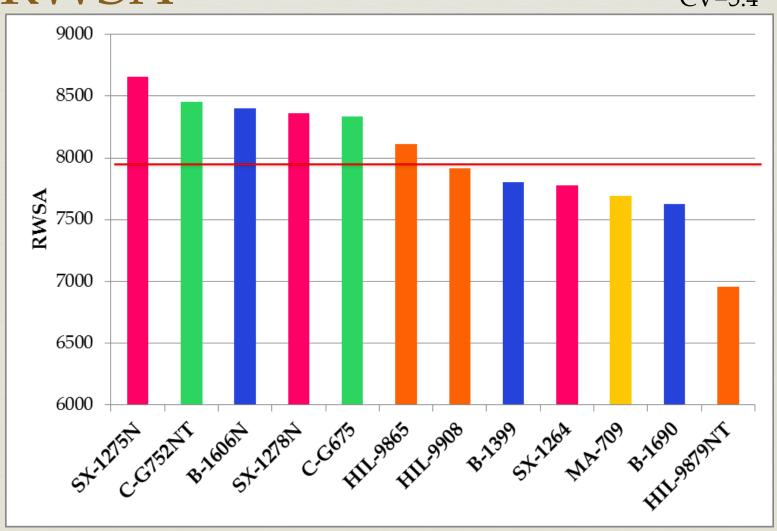
- Real Planted May 6th
- Representation of the Harvested November 2<sup>nd</sup>
- **Key characteristics:** 
  - Loamy sand soil type
    - Representation of the Hurt more severely by drought
  - C3 Low to moderate level of root diseases
    - Rhizoctonia and adult Aphanomyces both observed
    - May have impacted yield, but did not have large influence on variety rank



## DVL Trial RWSA



CV=5.4



#### Kearns Trial - Ontario

03

- Represented October 18th

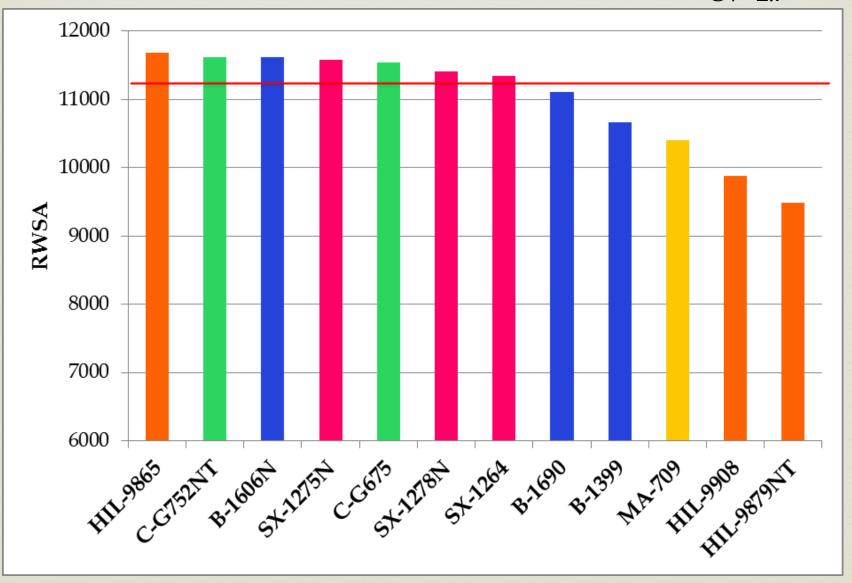


#### 

- © Exceptional quality, no major outside influences
- Only trial rated for Cercospora (avg 1.4, highest 1.8)
- S Very high sugars (avg RWST 311)

## Kearns Trial RWSA





### Shaffner Trial - Freeland



Rhizoctonia

Fusarium

**Key characteristics:** 

No yield data taken due to extended harvest

Highest level of root diseases (avg dead beet count: 83)

Rhizoctonia, adult Aphanomyces, and Fusarium observed



#### Nematode Trials

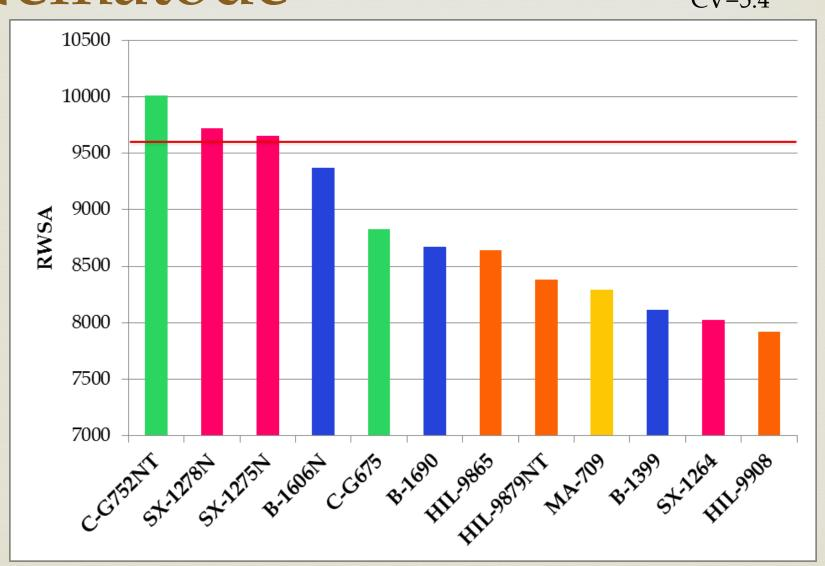


- Rerford Elkton
- Sylvester Quanicassee

## Average RWSA Nematode



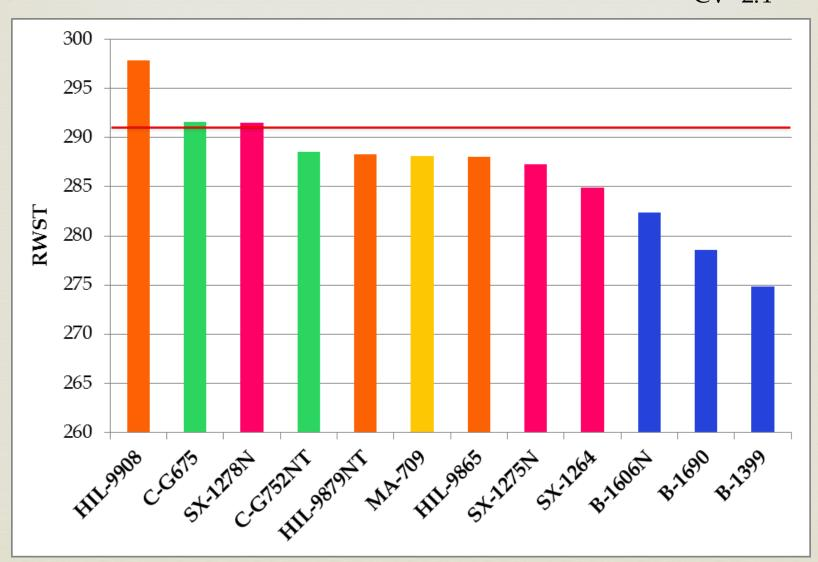
CV=5.4



## Average RWST Nematode



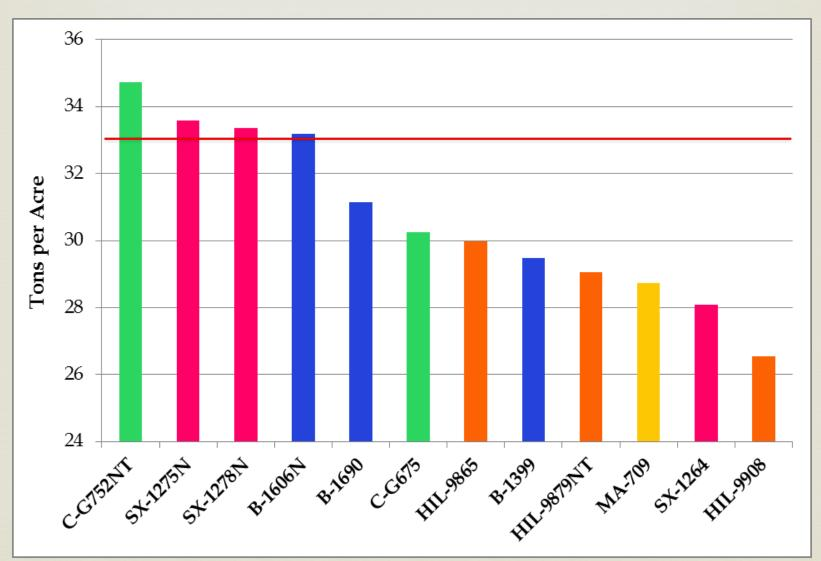
CV = 2.4



## Average Tons/Acre sugarbeet Nematode



CV = 5.5



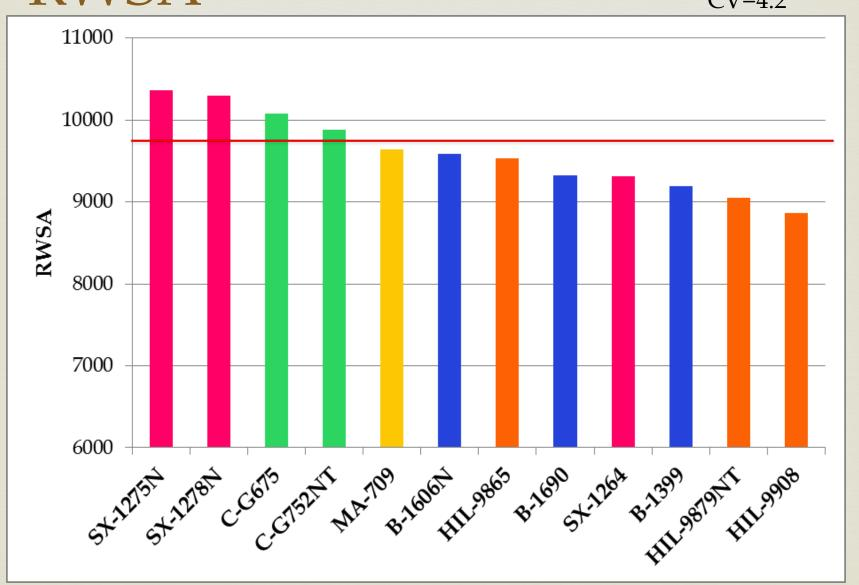
## Herford Trial - Elkton



## Herford Trial RWSA



CV=4.2



## Sylvester Trial - Quanicassee

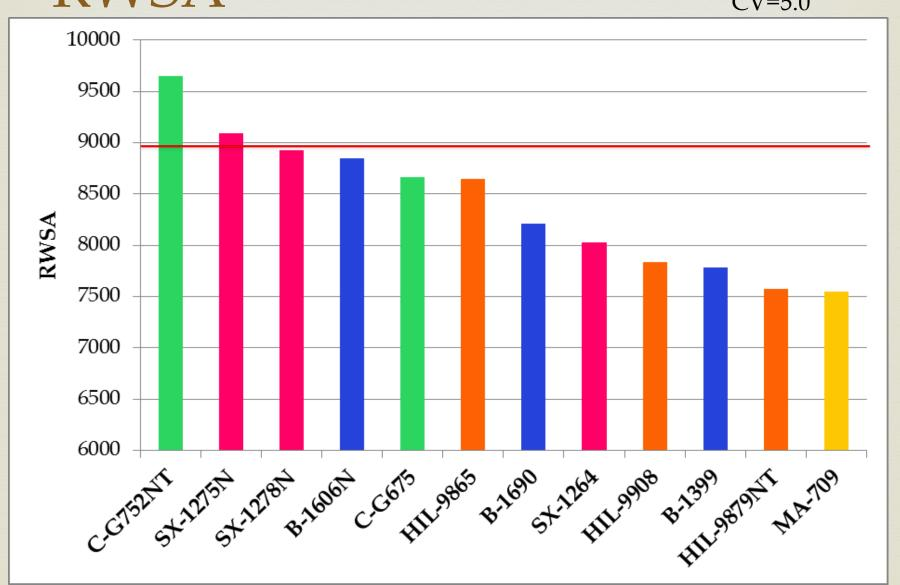
- Real Planted April 9th
- Harvested October 15<sup>th</sup>
- - Sugarbeet cyst nematode pressure
  - CS Planted early
  - **S** Population
    - Took a long time to emerge, final population lower
  - C3 Low leaf spot pressure
    - Observed both Cercospora and Alternaria very early, did not progress



## Sylvester Trial RWSA



CV = 5.0



## Wadsworth Trial - Sandusky

Real Planted April 9th

Representation of the Harvested November 9th

Sugarbeet cyst nematode pressure

CS Planted early

**S** Excellent population

Low disease levels

Hail storm, July 23rd



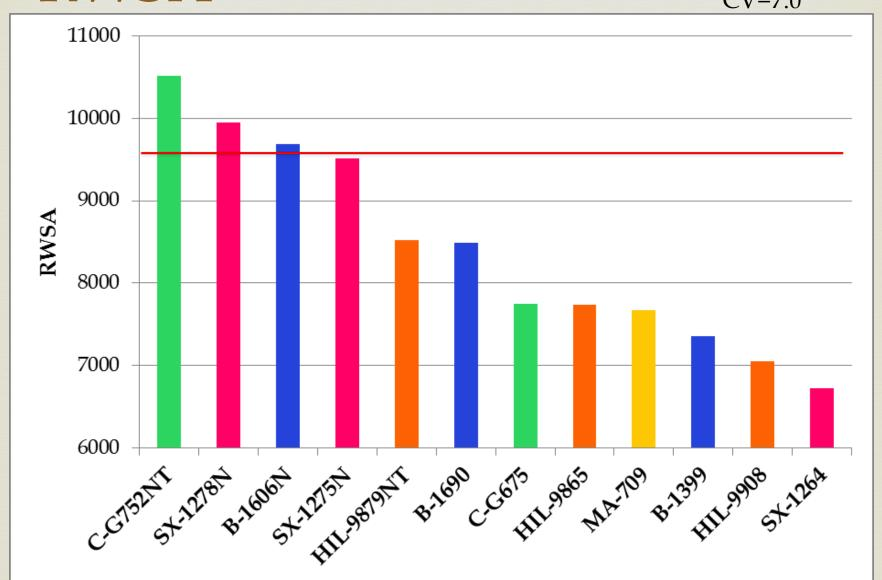


Hail damage, pictures taken October 17<sup>th</sup>

## Wadsworth Trial RWSA







## Summary

#### CB

#### Non-Nematode Trials

- 1. C-G752NT
- 2. B-1606N
- 3. C-G675
- 4. SX-1275N
- 5. HIL-9865
- 6. SX-1278N

#### Nematode Trials

- 1. C-G752NT
- 2. SX-1278N
- 3. SX-1275N
- 4. B-1606N
- 5. C-G675
- 6. B-1690

## Closing Remarks

CS

- - Planting and harvesting were both a struggle
  - **Weather** influenced diseases
- On not allow one unusual year to change your fundamental management practices
  - Select varieties with traits needed on your farm
  - Continue to practice good leaf spot management
    - Resistant varieties